
# SIRIDHANYA-KASHAYAS

A Complete Siri Jeevana Marga



Based On Lectures Of

'Krishi Ratna' DR. KHADAR VALI

Eminent Independent Scientist, Health, Nutrition Expert

Authors: Anuradha, Hyma Kiran, Sai Latha



# **INDEX**

S. NO.	TOPIC	PAGE NUMBER
Ι.	Journey of Dr. Khadar Vali	3
2.	Thanks Note	6
3.	Nutrients and Fibre in 100 g of Grain	7
4.	Efficacy of Each Siridhanya	8
5.	The Daily Routine Laid Down By Dr. Khadar Vali In Line With The Ideal Lifestyle Advised By Him	10
6.	Foods We Should Consume & Avoid	12
7.	Diseases - Remedies	14
8.	Rare Diseases	31
9.	Cancer	34



Do not forget to spend I5 minutes watching Sun rise and Sun set at dawn and dusk. The orange light helps to build many biochemicals (Ex: Vit D) to increase your immunity.

### JOURNEY OF DR. KHADAR VALI

Eminent independent scientist, health and nutrition expert 'Krishi Ratna' Dr. Khadar Vali, needs no introduction. However, let us learn a few interesting and unknown facts about him.

Dr. Khadar Vali was born to Smt. Hussenamma and Sri. Husenappa in Proddatur town of Kadapa district, Andhra Pradesh. He has been tirelessly advocating the use of Siridhanya for the past twenty years. The credit of reintroducing the five small millets - Foxtail, Barnyard, Kodo, Little and Browntop - called Siridhanya to the present generation solely belongs to Dr. Khadar Vali.

While his school education was done in Proddatur and Tirupati, Dr. Khadar Vali studied the Pre-University (Intermediate Studies) course in Guntakal of Andhra Pradesh; all in Telugu medium. As his elder brother was working in Mysuru, Dr. Khadar Vali did his graduation and Post-Graduation at the Regional Institute of Education (RIE), Mysuru.

He thereafter, moved to Bengaluru to pursue his Ph.D., on steroids at the Indian Institute of Science (IISc). He fell in love with his co-scholar, Ms. Usha, at the IISc and subsequently married her. Later on, Dr. Khadar Vali took up Post-Doctoral Fellowship in Environmental Science at Beaverton Oregon, USA. As part of his Post-Doctoral research studies, he worked on deactivating highly toxic chemicals like Agent Orange, Dioxins, etc.

After completing his research, he returned to India with a noble intention of serving his motherland and joined as a scientist at CFTRI, Mysuru. He realised that he will not be able to pursue research in the direction of his dream, he gave up his job at CFTRI and returned to the USA.

Dr. Khadar Vali then worked for a chemical conglomerate called DuPont for four and a half years in the USA.

He felt that instead of working in an alien land, where food cultivation and distribution got commercialized, it is meaningful to work towards creation of a healthy society in his motherland. So, he quit his job in the USA and returned to India in 1997 and settled in Mysuru to work as an independent scientist in the area of food, health and nutrition.

From then on, Dr. Khadar Vali strived to revive the five almost forgotten small grains. In this new journey, he discovered the medicinal properties of each of the five millets and their role in effectively curing deadly diseases of the present times. Since Siridhanya bring health and wealth both to the farmer who grows them and people who eat them, Dr. Khadar Vali aptly named them as 'Siridhanya'. As a homeopathy practitioner, in addition to prescribing homeo medicines he also recommends the use of Siridhanya and herbal leaf decoctions (Kashayas).

According to Dr. Khadar Vali, paddy rice, milk, wheat, eggs, meat, sugar, poor eating habits, genetically modified crops, and herbicides cumulatively contribute to the toxification of the environment and food resulting in the rapid spread of deadly modern diseases.

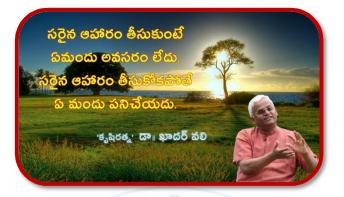
Owing to the excessive use of synthetic fertilizers in farming these days, the farm lands are getting polluted and turning infertile. Dr. Khadar Vali regrets that if the present pattern of agriculture is continued agricultural lands would soon turn barren in a matter of two decades.

He strongly opines that the primary cause of numerous diseases like diabetes, obesity, PCOD, anemia, cancer, autism, Parkinson's, early puberty, and so on is the food we eat.

In order to revive the cultivation of the almost extinct small millets, Dr. Khadar Vali bought seven acres of barren land and started growing them. He multiplied and distributed the seeds of the five types of Siridhanya to various farmers to propagate them. Moreover, he is also advocating the cultivation of these grains by devising a natural farming technique called 'Jungle Krishi'.

To bring back the lost glory to the Siridhanya that were fast disappearing, Dr. Khadar Vali has been travelling all over the world creating awareness among people that one's health lies in one's own hands and not in the hands of doctors and hospitals.

He strongly believes in the fact that taking the right food keeps diseases at bay and that no medicine works when the right food is not taken.



From Nature Arises Forest
From Forest Comes Agriculture
From Agriculture Grows Food
From Food Comes Health
From Health Raises Civil Society

Dr. Khadar Vali

# **► YouTube VIDEO LINKS**

English - Siridhanya (Millet) Recipes - Biophilians Kitchen https://www.youtube.com/playlist?list=PLGF2bkup3XjyqUtlqKzUQTnHPiPRaXyJ

English - Kashayas - Biophilians Kitchen https://www.youtube.com/playlist?list=PLGF2bkup3XhdKGt5z4GiRCN6grRw2jpj

हिंदी - सिरिधान्या रेसिपीस - Biophilians Kitchen

https://www.youtube.com/playlist?list=PLGF2bkup3XhdWr V6fpv4h2GRmyXdxRt

Mixed - Interviews Of Dr. Khadar Vali

 $\underline{https://www.youtube.com/playlist?list=PLGF2bkup3Xg1uO8yS7aNeANuy3pr1i4a}$ 



We are highly indebted to Dr. Khadar Vali for his tireless efforts in creating awareness about the right food to be consumed and the ideal lifestyle to be adopted in order to stay healthy. He returned to India leaving a lucrative career in the US and has ever since been working for the health of people, environment and rural economy.

Our special gratitude to Mrs. Usha Khadar for being a strong support to Dr. Khadar Vali in his noble endeavour. She has amply proved that there is a woman behind every successful man.

Dr. Sarala, the beloved daughter of Dr. Khadar Vali, is following the footsteps of her father by serving people not only as a homeopath but also as a Siridhanya food expert.

The great service being rendered by Dr. Khadar Vali and his family to the causes of human health and environmental conservation is laudable and inspirational. Wish and hope that this unassuming family gets generous blessings from the Almighty.

We can express our gratitude by merely following and spreading the 'Siri Jeevana Marga' devised by Dr. Khadar Vali.

Thank you!

Anuradha, Hyma Kiran, Sai Latha (BIOPHILIANS)

BIOPH			N	TRIENTS	AND F	IBRE	001 NI	NUTRIENTS AND FIBRE IN 100 G OF SIRIDHANYA	HAN	<b>₹</b>			
IILIANS	(Based On Info	Information		From Dr. Khadar Vali)	ıdar Va	ii) -	Ratio (	Ratio Of Carbohydrate to Fibre Must Be in Single Digit	irate t	o Fibre M	lust Be in S	ingle [	Digit
	Name of Grain ధాన్యం పేరు	నియాసిన్ Niacin mg (B3)	లబోఫ్లాబన్ Riboflavin mg (B2)	¢ര്യാക്കുട് Thiamine mg (B1)	පිරිසීබ් Carotene mg	නරති Iron mg	కాబ్నియం Calcium g	ఫాస్ఫరస్ Phosphorous	<del>ටු</del> සේనි Protein g	ආතිæාවා Minerals g	ಪಿಂಡಿ ಏದಾರ್ಧಂ Carbohydrate E	పీచు పదార్థం Fiber g	పిండి పదార్ధం/ పీచు నిష్పత్తి Carbohydrate / Fiber Ratio
					Positiv	re Grai	Positive Grains (సిలిధాన్యాలు)	ആയ)					
	Foxtail Millet පිරීහ	2.0	0.11	65.0	32	6.3	0.03	0.29	12.3	3.3	9.09	8.0	7.57
	Barnyard Millet සිනිහ	1.5	0.08	0.31	0	2.9	0.02	0.28	6.2	4.4	65.5	10.0	6.55
	Kodo Millet ಅಶಿಕೆಲು	2.0	0.09	6.33	0	2.9	0.04	0.24	6.2	2.6	65.6	9.0	7.28
[7]	Little Millet ಹಿಮಲು	1.5	0.07	0:30	0	2.8	0.02	0.28	7.7	1.5	65.5	9.8	6.68
	Browntop මරකි පිිරුව	18.5	0.027	3.2	0	0.65	0.01	0.47	11.5	4.21	69.37	12.5	5.54
					Neutral	Grain	Neutral Grains (తటస్థ ధా	<del>ര</del> ുക					
	Pearl Millet තිෂූහ	2.3	0.25	0.33	132	8.0	0.05	0.35	11.6	2.3	67.1	1.2	65.91
	Finger Millet	1.1	0.19	0.42	42	5.4	0.33	0.27	7.1	2.7	72.7	3.6	20.19
	Proso Millet නීමර්භ	2.3	0.18	0.20	0	5.9	0.01	0.33	12.5	1.9	68.9	2.2	31.31
	Great Millet ಜಿಿನ್ನೆಲು	1.8	0.13	0.37	47	4.1	0.03	0.28	10.4	1.6	72.4	1.3	55.69
	Desi Corn మొక్కజొన్న	1.4	0.10	0.42	90	2.1	0.01	0.33	11.1		66.2	2.7	24.51
SF					Negative G	rains (	Negative Grains (ನೆಖ್ಟದಾಯಕ ಧಾನ್ಯಾಲು)	; <b>ಧಾನ್ಯಾ</b> ಲು)					
P'2	Wheat	5.0	0.17	0.35	64	5.3	0.05	0.32	11.8	1.5	76.2	1.2	63.50
020	Paddy Rice వలి బయ్యం	1.2	0.06	0.06	0	1.0	0.01	0.11	6.9	0.6	79.0	0.2	395.0

#### EFFICACY OF EACH MILLET



LITTLE MILLET: The fibre in little millet has the unique ability to cleanse the reproductive organs. All the health issues related to the reproductive system both in men and women can be resolved by the consumption of this grain that arise due to hormonal imbalances like thyroid, PCOD, infertility disorders, oligospermia (low sperm count), etc. This millet can cure even kidney related ailments.

**NOTE:** Being the softest and easiest to digest, little millet is advised to be introduced as the first solid food to the infants.



**KODO MILLET**: Kodo millet is endowed with the amazing ability to cleanse the bone marrow (blood production centre). Therefore, any health issue related to the components of blood can be cured by consuming this grain.

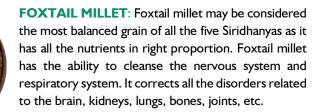
It solves the problems like anemia, drop in platelet count caused by fevers like dengue, malaria, etc,

allergies, auto immune diseases such as SLE, Rheumatoid arthritis, and so on. It strengthens the immune system and prepares our body to fight any pathogens. Those with kidney disorders should consume this millet to remove impurities in their blood.



BARNYARD MILLET: This millet has incredible capacity to cleanse the liver. So, all the diseases and disorders related to liver can be cured by consumption of barnyard millet. Examples: Jaundice, Hepatitis A, Hepatitis B, Hepatitis C, Liver Cirrhosis, liver infections, fatty liver, poor appetite, etc.

It also has the capacity to cleanse all the tender and soft organs of our body like the urinary bladder, gall bladder, kidneys and so on. It cures the problem of urinary incontinence in the elderly. It helps in dissolving the stones in the gall bladder. It also provides relief from urinary infections. In Typhoid patients the functioning of liver gets affected adversely. Consumption of this millet rejuvenates the liver.



It also provides relief from all age related problems such as Alzheimer's, Dementia and Parkinson's diseases. Several conditions that are associated with diabetes such as Peripheral neuropathy can also be overcome. Bed wetting in children and urinary incontinence in the elderly can also be cured by taking this millet.

**NOTE:** Foxtail millet is found to reduce milk production in some lactating mothers. They should consume only if it doesn't affect their milk production.



**BROWNTOP MILLET**: This millet has matchless power to detoxify each and every part of the human body from head to toe. The consumption of this grain cures all the ailments related to the alimentary canal like constipation, gastric ulcers, piles, etc.

Skin problems like eczema, psoriasis can also be kept at bay by consuming this millet. This is one and only grain

that can provide relief from all types of cancers. In addition to the above the consumption of this millet has all the health benefits that can be derived by consuming foxtail millet.

THESE FIVE GRAINS MUST BE TAKEN AS STAPLE FOOD FOR A COMPLETE HEALTH BENEFIT.

#### **GOOGLE DRIVE LINK**

One can download the Telugu, English, Kannada, Hindi and Tamil pdf related to Siridhanya - the positive grains introduced by Dr. Khadar Vali from the drive link given below.

https://drive.google.com/folderview?id=I3WuD4OMNpuz0p\_gwBJ Vs8Nx77HxPIYNj

## THE DAILY ROUTINE LAID DOWN BY DR. KHADAR VALI IN LINE WITH THE IDEAL LIFESTYLE ADVISED BY HIM

- Sarve Janaah Sukhino Bhavantu¹ (May all forms of life enjoy the state of well-being) is the essence of the lifestyle advised by Dr. Khadar Vali. We being part of Nature, should lead a life that doesn¹t burden or harm Her (Nature) in any way. This alone will result in the well-being of the millions of living beings (including mankind) that inhabit and belong to Mother Earth. Only then will the Environment be able to function efficiently.
- Arise at least fifteen minutes before sunrise and cleanse your mouth and teeth with tooth powder made with active charcoal. At least twice a week use twigs of Neem or Pongamia or Meswak to clean your gums and teeth.
- It is ideal to use either lukewarm water or water at room temperature for bath and not hot water.
- At dawn look into the ochre (Kaashaayam) rays that emerge from the rising Sun which have a positive impact on the bio chemical reactions in our body. With gratitude pay obeisance to Sun God and meditate for ten minutes.
- Then walk for 75 minutes at a stretch at your own pace.
- Drink Kashaya (made with structured water) prescribed for your health condition on empty stomach. Ensure that it is either at room temperature or lukewarm.
- Half an hour after the intake of Kashaya, take in the oil (extracted using bull driven wooden press) that is prescribed for your health condition.
- Half an hour after taking oil, breakfast made of Siridhanya can be taken. Please ensure that the same Siridhanya variety is used throughout the day. The ones who wish to follow this lifestyle must necessarily give up non-vegetarian food, eggs, rice, wheat, maida (all purpose flour), sugar, milk, tea, coffee, refined oils and dry fruits.
- It is ideal for those who are forty years of age and older to restrict to two meals a day (morning - night). If required, they can take seasonal fruit and diluted buttermilk made with milk of native cow/ sesame/ coconut/ groundnuts/ safflower in the afternoon.
- If possible even in the evening try to walk for forty-five minutes to one hour, look into the ochre rays of setting sun and meditate for ten minutes.

- In the evening too, drink the same Kashaya as taken in the morning. Give a gap of half an hour after Kashaya and then have dinner. Dinner should be had at least 90 minutes before going to bed.
- Sleep in pitch dark bedroom. Avoid usage of devices with screens such as mobiles, laptops, tablets, etc., in the bedroom. Place a bucket/tub of water in the bedroom to counter the drop in humidity level on account of usage of air conditioners and fans.
- Make it a practice to spend at least sometime everyday in nature, moving amidst trees and plants. Mould and sensitise your children/grand children in such a way that caring for plants, animals and environment becomes their inherent nature. Children follow their elders.
- Every family should inculcate the habit of growing at least green leafy vegetables in their balconies or backyards. As a result even children will start loving plants and caring for the environment right from a tender age.
- It is good to discuss on useful topics with co-travellers during our journeys. We can share what little knowledge we have with them and acquire useful information from them.
- Spend at least half an hour everyday in activities that benefit others.
- Adoption of this daily routine will result in our well being and also the wellbeing of generations to come. It causes revitalisation, rejuvenation and regeneration of the environment of our Planet.

#### NOTE:

A detailed explanation and demonstration about the following topics,

- The right way to cook Siridhanyas,
- Foods to be consumed and foods to be avoided,
- Utensils that should be used for cooking and that are to be avoided,
- The right cooking oils and harmful oils,
- All aspects related to vegetables, greens, fruits, milk, etc.,

have all been furnished in our cookbook 'Paka Siri' and our YouTube channel Biophilians Kitchen.

# VouTube BIOPHILIANS KITCHEN

http://www.youtube.com/c/BIOPHILIANSKITCHEN

FC	OODS WE SHOULD CONSUM	E & AVOID
	FIT FOR CONSUMPTION (✓)	UNFIT FOR CONSUMPTION (x)
GRAINS	Everyone should eat Siridhanya - the positive grains.  Neutral grains like Finger Millet (ragi), Pearl Millet, Sorghum(jowar), Corn etc can be consumed by people who are not having any health issues.  All dicot grains that are not genetically modified can be consumed as well by all.	All types of Paddy Rice, Wheat, Soya Beans, Sweet Corn should be avoided.
OILS/GHEE	Oils extracted from bull driven ghani like sesame oil, coconut oil, groundnut oil, safflower oil niger seed oil and mustard seed oil can be used.  Homemade ghee extracted from A2 cow milk-curd (desi cow milk) can be taken. Its good for growing children.	Oils extracted using machinery and all types of refined oils should not be used.  All types of ghee available in stores.
SALT	Dr. Khadar Vali advises the use of sea salt on a regular basis.  Other natural salts such as the rock salt (from different sources) and black salt may be had occasionally to add specific flavours to the food.	Salts made in food factories, iodised salt.
SWEETENERS	Palm jaggery, Indian date palm jaggery, Kithul jaggery and the Kalakanda extracted from the above jaggery's.	One should avoid Sugarcane jaggery (including organic jaggery), sugar, honey sold in markets, artificial sweeteners.

	FIT FOR CONSUMPTION (✓)	UNFIT FOR CONSUMPTION (X)
DRY FRUITS, FRUITS	All seasonal fruits that are grown naturally like Guava, Mango, Banana, Custard Apple, Jackfruit, Jamun (Syzygium Cumini), Passion Fruit, Sapota, Papaya etc.	Fruits that are grown in artificially created environment, dry fruits, dates, fruits imported from other countries.
VEGETABLES	All types of locally and naturally grown vegetables and leafy vegetables should be used as explained in the book 'PAKA SIRI'.	All vegetables imported from foreign countries and genetically modified varieties.
SNACKS	Laddoos made from sesame, coconut, groundnut can be taken as snacks. All the sweets and savouries made using Siridhanyas, whole pulses preparations such as chaats etc.	All types of bakery foods, chocolates, noodles, instant foods, ice creams.  Food items made from maida, sago, vermicelli, semolina should be avoided.
BEVERAGES	Milk extracted from finger millet, sesame seeds, coconut, groundnut.  Buttermilk, lassi made from the curds of above milk.  Curd and buttermilk made from desi cow milk (A2 milk), coconut water.	Cold drinks and the so called health drinks like Horlicks, Complan etc.

**X NON-VEGETARIAN:** There is not a single entity in non-vegetarian category that is fit for human consumption. Human digestive system is not designed for non-vegetarian food. Killing and consumption of flesh of innocent creatures like cows, sheep, hens, etc., and aquatic animals like fish, shrimps, etc., will only cause havoc to our health. Hence these don't find place in our food chart.

**NO SMOKING - NO LIQUOR** 

#### **DISEASES - REMEDIES**

#### NOTE:

- Consume one sesame laddu made using palm jaggery per week. Palm jaggery can be consumed only by those diabetics who are consuming Siridhanya as staple food and are not on any medication but have their HbA1c below 8. Even if sesame seeds cannot be taken as laddu they must be included in the diet in some form or the other either as chutney powder or by adding them to curries.
- Walk as long as possible at a stretch either during sunrise or sunset.
- Follow the daily routine suggested by Dr. Khadar sir.
- Continue to take your regular medicines even as you follow this lifestyle.
   Never give up the medicines prescribed for your ailments by your respective doctors all of a sudden. As your medical condition improves gradually reduce the dosage of medicine as per your doctor's advice.
   Understand that this lifestyle helps us regain health through changes in our food habits.
- Kashayas need not be taken in the same order as mentioned in the protocol.
  They can be had in any order depending upon their availability. However,
  repeat the cycle in the same order as the first cycle. Ideally, at least 3 4
  kashayas listed in protocol should be included. It is well and good if all in the
  list of a given protocol are taken.
- The only food that can wipe out all disease causing agents and restore health in human beings is Siridhanya Ambali (Fermented Porridge). Make it a practice to have Ambali at least once a day.
- Only fresh leaves are to be used for the preparation of Kashaya. Half a fistful
  of leaves if small in size and 3 to 4 if big in size should be taken. The leaves
  that are bought from outside need to be immersed in tamarind solution for
  about 10 minutes and later rinsed in structured water (squeeze 20 grams
  of tamarind in 3 litres of structured water for making the solution).
- Boil 200 ml of structured water. Then add the leaves to it and boil it for another two to three minutes on a low flame. Turn off the stove, cover it with a lid. After two to three minutes strain the kashaya using a stainless steel strainer. Add palm jaggery syrup if required and consume it lukewarm.

DISEASE	KASHAYA	SIRIDHANYA
<ol> <li>Dialysis</li> <li>Albuminuria</li> <li>Uric Acid</li> <li>Urethral Stricture</li> </ol>	Abutilon indicum Leaves Coriander Leaves Punarnava Leaves Bryophyllum pinnatum Leaves Organic Banana Stem Take each variety per week - on empty stomach - and repeat the cycle.	Little - 3 days Kodo - 3 days Barnyard - 3 days Foxtail - I day Browntop - I day Dialysis patients have to take Ambali for 9 weeks.
5. Diabetes	Abutilon indicum Leaves Ivy Gourd Leaves Black Jamun Leaves Fenugreek Leaves Giloy Leaves Coriander Leaves Mint Leaves Drumstick Leaves Take each variety per week - on empty stomach - and repeat the cycle.	Foxtail - 2 days Little - 2 days Kodo - 2 days Barnyard - 2 days Browntop - 2 days
<ul> <li>6. Thyroid</li> <li>7. P.C.O.D</li> <li>8. Harmonal Imbalance</li> <li>9. Endometriosis</li> <li>10. Fibroids/ Fibroadenoma</li> </ul>	Drumstick Leaves or Flowers/ Tender Tamarind Leaves Betel Leaves (remove the stalk along the leaf) Pongamia pinnata Leaves Giloy Leaves Kenaf/ Roselle Leaves Abutilon indicum Leaves Take each variety per week - on empty stomach - and repeat the cycle.	Little - 3 days Kodo - I day Barnyard - I day Foxtail - I day Browntop - I day
	OILS (use atleast 3 oils): Consume 2 - 3 teaspoons of these - on empty stomach. Repeat the consume ghani oils stored in glass Either the kashaya or the oil can thing in the morning by maintain between the two.	oils - one variety per week cycle. ss bottles should be used. be consumed as the first

DISEASE	KASHAYA	SIRIDHANYA
<ul><li>11. BP</li><li>12. Heart Problems</li><li>13. Cholesterol</li><li>14. Triglycerides</li><li>15. Angina Pectoris</li></ul>	Bael Leaves Holy Basil (Tulsi) Leaves Coriander Leaves Opuntia dilleni/ Giloy Leaves Rauvolfia serpentine Leaves Abutilon indicum Leaves Take each variety per week - on empty stomach - and repeat the cycle.	Foxtail - 2 days Little - 2 days Kodo - 2 days Barnyard - 2 days Browntop - 2 days
/h	JUICES: Cucumber/ Ash Gourd/ Consume the above mentioned ju - on empty stomach for nine we the juice can be consumed as the by maintaining a gap of 30 minute	ices - one variety per week eks. Either the kashaya or e first thing in the morning
16. Weight Gain	Mustard Seeds Fenugreek Seeds Cumin Seeds Organic Banana Stem Abutilon indicum Leaves Take each variety per week - on empty stomach - and repeat the cycle.	Little - 3 days Kodo - 3 days Foxtail - I day Barnyard - I day Browntop - I day
THE STATE OF THE S	OILS: Safflower Oil/ Niger Seed Oil/ Groundnut Oil Consume 2 - 3 teaspoons of these oils - one variety per week - on empty stomach. Repeat the cycle. Bull driven ghani oils stored in glass bottles should be used. Either the kashaya or the oil can be consumed as the first thing in the morning by maintaining a gap of 30 minutes between the two.	

If one is not suffering from any health issues they can consume sorghum(jowar), proso millet that come under neutral grains. Desi corn too can be taken once in a while.

Sprouted legumes such as green gram, bengal gram, cowpea, groundnuts should be taken each variety per week.

The sprouts should first be steamed for 4 to 7 minutes and then be tempered.

Just two teaspoonsful of one type of steamed and tempered sprouts should be taken once a week along with one teaspoon of steamed fenugreek/methi sprouts.

DISEASE	KASHAYA	SIRIDHANYA
17. Weight Loss 18. Hernia	Peepal Leaves Betel Leaves (remove the stalk along the leaf) Cumin Seeds Bermuda Grass Phoenix sylvestris Leaves Organic Turmeric Powder Take each variety per week - on empty stomach - and repeat the cycle.	Little - 3 days Kodo - 3 days Foxtail - I day Barnyard - I day Browntop - I day
19. Asthma 20. T.B. 21. Pneumonia 22. Sinusitis	Organic Turmeric Powder, Ginger, Common Rue Leaves, Neem Leaves, Bermuda Grass, Abutilon indicum Leaves, Curry Leaves, Giloy Leaves, Mugwort Leaves Take each variety per week - on empty stomach - and repeat the cycle.	Foxtail - 2 days Browntop - 2 days Kodo - I day Little - I day Barnyard - I day
23. Parkinson's 24. Alzheimer's 25. Fits 26. Paralysis	Common Rue Leaves Organic Turmeric Powder Cinnamon, Neem Leaves Peepal Leaves, Guava Leaves Night Jasmine Leaves Abutilon indicum Leaves Take each variety per week - on empty stomach - and repeat the cycle.	Foxtail - 3 days Browntop - 3 days Little - I day Kodo - I day Barnyard - I day
	OILS: Niger Seed Oil/ Cocor Safflower Oil  Consume 2 - 3 teaspoons of these - on empty stomach. Repeat the of Bull driven ghani oils stored in glast Either the kashaya or the oil can thing in the morning by maintain between the two.	oils - one variety per week cycle. ss bottles should be used. to be consumed as the first

DISEASE	KASHAYA	SIRIDHANYA
<ul><li>27. Stones In Kidney</li><li>28. Stones In Gall Bladder</li><li>29. Stones In Pancreas</li></ul>	Abutilon indicum Leaves Punarnava Leaves Coriander Leaves Organic Banana Stem Bryophyllum pinnatum Leaves Take each variety per week - on empty stomach - and repeat the cycle.	Little - 2 days Kodo - 2 days Barnyard - 2 days Foxtail - 2 days Browntop - 2 days Siridhanya Ambali ensures quick recovery.
	Walking is a must as it helps in diss as possible at a stretch either duri	•
	OILS: Niger Seed Oil/ Coconut Coconut Coconume 2 - 3 teaspoons of these - on empty stomach. Repeat the coconum Bull driven ghani oils stored in glass Either the kashaya or the oil can thing in the morning by maintain between the two.	oils - one variety per week cycle. ss bottles should be used. be consumed as the first
30. Gastric 31. Acidity 32. Acid Reflux/ GERD	Betel Leaves (remove the stalk along the leaf) Pongamia pinnata Leaves Fenugreek Seeds Cumin Seeds Cassia auriculata Leaves Abutilon indicum Leaves Take each variety per week - on empty stomach - and repeat the cycle.	Foxtail - 2 days Browntop - 2 days Kodo - 2 days Little - 2 days Barnyard - 2 days Siridhanya Ambali ensures quick recovery.
<ul><li>33. Liver Cleaning</li><li>34. Kidney Cleaning</li><li>35. Hepatitis A</li><li>36. Pancreas</li></ul>	Common Rue Leaves Fenugreek Seeds/ Leaves Bryophyllum pinnatum Leaves Punarnava Leaves Phyllanthus niruri Leaves Abutilon indicum Leaves Take each variety per week - on empty stomach - and repeat the cycle.	Barnyard - 3 days Foxtail - 1 day Little - 1 day Kodo - 1 day Browntop - 1 day

DISEASE	KASHAYA	SIRIDHANYA
<ul><li>37. Joint Swelling/ Joint Pains</li><li>38. Arthritis</li><li>39. Gout</li></ul>	Guava Leaves Night Jasmine Leaves Bael Leaves Bermuda Grass Mint Leaves Castor Oil Leaves Tridax procumbens Leaves Pongamia pinnata Leaves Take each variety per week - on empty stomach - and repeat the cycle.	Foxtail - 3 days Browntop - 3 days Little - I day Kodo - I day Barnyard - I day
(8)	Apply sesame oil to the body and as long as possible at a stretch eith	
40. Rheumatoid Arthritis	Phoenix sylvestris Leaves Pongamia pinnata Leaves Night Jasmine Leaves Coriander Leaves Bermuda Grass Guava Leaves Kenaf/ Roselle Leaves Take each variety per week - on empty stomach - and repeat the cycle.	Foxtail - 3 days Browntop - 3 days Little - I day Kodo - I day Barnyard - I day
	Apply sesame oil to the body and as long as possible at a stretch eith	,

#### SAPTAPATRA KASHAYAS

- I. Bermuda Grass
- 2. Holy Basil
- 3. Giloy Leaves
- 4. Bael Leaves
- 5. Pongamia pinnata Leaves
- 6. Neem Leaves
- 7. Peepal Leaves

For resistance from all viral infections, 7 leaf decoctions are recommended. Each for 4 days to be taken in the same order mentioned.

Taking these Kashayas before the onset of the rainy season can protect us from viral and infectious diseases.

42. Glucoma	Drumstick Leaves Betel Leaves (remove the stalk along the leaf) Curry Leaves Mint Leaves Common Rue Leaves Take each variety per week - on empty stomach - and repeat the cycle.	Browntop - 3 days Little - I day Kodo - I day Barnyard - I day
\hat{\sigma}	JUICES: Carrot/ Knol khol (consume either with lemon juice, pepper powder) Consume the above mentioned ju - on empty stomach for nine we the juice can be consumed as the by maintaining a gap of 30 minutes	palm jaggery syrup or salt/ ices - one variety per week eks. Either the kashaya or e first thing in the morning s between the two.
*	Consume each of these milk's excoconut and sesame for 2days in a One has to see the ochre (yello either during sunrise or sunset fo as long as possible at a stretch.	a week.  wish-orange) colored sun
43. Nerve Problems 44. Vertigo 45. Sweat In Palms/ Sweat In Foot Soles 46. Stammering 47. Snoring	Bermuda Grass Guava Leaves Night Jasmine Leaves Common Rue Leaves Organic Turmeric Powder Abutilon indicum Leaves Take each variety per week - on empty stomach - and repeat the cycle.	Foxtail - 3 days Browntop - 3 days Little - I day Kodo - I day Barnyard - I day
	OILS: Coconut Oil/ Sesame Oil/ I Consume 2 - 3 teaspoons of these - on empty stomach. Repeat the of Bull driven ghani oils stored in glass Either the kashaya or the oil can thing in the morning by maintai between the two.	oils - one variety per week cycle. ss bottles should be used. be consumed as the first
BIOPHILIANS	[20]	SEP'2020

**KASHAYA** 

Dil Weed Leaves

**SIRIDHANYA** 

Foxtail - 3 days Browntop - 3 days

**DISEASE** 

41. Eye Problems

DISEASE	KASHAYA	SIRIDHANYA
<ul><li>48. Tachycardia</li><li>49. After Heart</li></ul>	Coriander Leaves Holy Basil (Tulsi) Leaves Betel Leaves (remove the stalk along the leaf) Mint Leaves Giloy Leaves Abutilon indicum Leaves Take each variety per week - on	Little - 2 days Kodo - 2 days Barnyard - I day Foxtail - I day Browntop - I day
	empty stomach - and repeat the cycle.	Siridhanya Ambali ensures quick recovery.
(A)	JUICES: Cucumber/ Ash Gourd/ Consume the above mentioned ju - on empty stomach for nine we the juice can be consumed as the by maintaining a gap of 30 minute	ices - one variety per week eks. Either the kashaya or e first thing in the morning
41. C4, C5 42. L4, L5 43. Sciatica	Curry Leaves Night Jasmine Leaves Guava Leaves Tamarind Leaves Abutilon indicum Leaves Pongamia pinnata Leaves Take each variety per week - on empty stomach - and repeat the	Foxtail - 3 days Browntop - 3 days Little - I day Kodo - I day Barnyard - I day  Consume one sesame laddu per week.
54. Platelets Increase 55. Dengue Fever	cycle.  Papaya Leaves Drumstick Leaves Tender Tamarind Leaves Night Jasmine Leaves/ Wood Apple Leaves/ Giloy Leaves Holy Basil (Tulsi) Leaves Curry Leaves Take each variety per week - on empty stomach - and repeat the	Little - 2 days Kodo - 2 days Barnyard - I day Foxtail - I day Browntop - I day
Guava fruit has been	cycle.  hailed as one of the super fruits du	ue to the numerous health

Guava fruit has been hailed as one of the super fruits due to the numerous health benefits it offers (add chilli powder while eating).

DISEASE	KASHAYA	SIRIDHANYA
<ul><li>56. Platelets     Decrease</li><li>57. WBC Decrease</li></ul>	Night Jasmine Leaves Papaya Leaves Bermuda Grass Holy Basil (Tulsi) Leaves Shallots Phoenix sylvestris	Little - 2 days Kodo - 2 days Barnyard - 2 days Foxtail - 2 days Browntop - 2 days
	Take each variety per week - on empty stomach - and repeat the cycle.	
<ul><li>58. Varicose Veins</li><li>59. Varicocele</li><li>60. Hydrocele</li></ul>	Bael Leaves Ivy Gourd Leaves Night Jasmine Leaves Papaya Leaves Curry Leaves Take each variety per week - on	Kodo - 3 days Little - 3 days Foxtail - 1 day Browntop - 1 day Barnyard - 1 day
*	empty stomach - and repeat the cycle.  JUICES: Tomato/ Ivy gourd/ Cap Consume the above mentioned ju - on empty stomach for nine we the juice can be consumed as the by maintaining a gap of 30 minute	ices - one variety per week eks. Either the kashaya or e first thing in the morning
	Apply tomato juice over varicose veins. Clean with water after sometime.  Hamamelis Virginica homeo ointment can be applied as well.  Do this asana for 15 minutes daily.	

Phoenix sylvestris Leaves, Organic Banana Stem, Pongamia pinnata Leaves, Bermuda Grass, Mint Leaves – Kashayas made using these leaves, can be taken each variety for a week, to reduce heat in the body.

DISEASE	KASHAYA	SIRIDHANYA	
61. Infertility 62. Low Sperm Count	Tamarind Leaves Drumstick Leaves Peepal Leaves Neem Leaves Betel Leaves (remove the stalk along the leaf) Abutilon indicum Leaves Mango Leaves Take each variety per week - on empty stomach - and repeat the cycle.	Little - 3 days Kodo - I day Barnyard - I day Foxtail - I day Browntop - I day	
	OILS: Coconut Oil/ Safflower Oil/ Niger Seed Oil Consume 2 - 3 teaspoons of these oils - one variety per week - on empty stomach. Repeat the cycle. Bull driven ghani oils stored in glass bottles should be used. Either the kashaya or the oil can be consumed as the first thing in the morning by maintaining a gap of 30 minutes between the two.		
<ul><li>63. Constipation</li><li>64. Piles</li><li>65. Fissures</li><li>66. Fistula</li></ul>	Pongamia pinnata Leaves Cassia auriculata Leaves Kenaf/ Roselle Leaves Fenugreek Leaves Coriander Leaves Organic Banana Stem Take each variety per week - on empty stomach - and repeat the cycle.	Foxtail - 3 days Browntop - 3 days Little - I day Kodo - I day Barnyard - I day  Food to be taken as Ambali/ Gruel for six weeks.	
<ul><li>67. Dental Problems</li><li>68. Gums Problems</li><li>69. Bleeding Gums</li></ul>	Phoenix sylvestris Leaves Peepal Leaves Organic Turmeric Powder Tamarind Leaves Take each variety per week - on empty stomach - and repeat the cycle.		
	Stop using plastic tooth brush and tooth paste. Instead cleanse your teeth by gently massaging your teeth and gums using active charcoal powder.		

DISEASE	KASHAYA	SIRIDHANYA
70. Gums Pain 71. Dental Pain	Guava Leaves Cloves Chamomile Castor Oil Leaves Tridax procumbens Leaves Take each variety per week - on empty stomach - and repeat the cycle.	Kodo - 3 days Little - 3 days Barnyard - I day Foxtail - I day Browntop - I day
	Stop using plastic tooth brush cleanse your teeth by gently mass using active charcoal powder.	-
<ul><li>72. Urine Infections</li><li>73. Prostate Problem (Men)</li></ul>	Coriander Leaves Kodo - I day Mint Leaves Rarpyard - I day	

DISEASE	KASHAYA	SIRIDHANYA	
74. H.I.V	Phoenix sylvestris Leaves/ Bermuda Grass Giloy Leaves Pongamia pinnata Leaves Bael Leaves Phyllanthus niruri leaves Take each variety per week - on empty stomach - and repeat the	Kodo - 3 days Little - I day Foxtail - I day Barnyard - I day Browntop - I day Food to be taken as Ambali for six weeks.	
	cycle.	21/ Constant Oil	
	OILS: Coconut Oil/ Niger Seed Oil/ Groundnut Oil Consume 2 - 3 teaspoons of these oils - one variety per week - on empty stomach. Repeat the cycle. Bull driven ghani oils stored in glass bottles should be used. Either the kashaya or the oil can be consumed as the first thing in the morning by maintaining a gap of 30 minutes between the two.		
<ul><li>75. Skin Problems</li><li>76. Psoriasis</li><li>77. Dry Eczema/</li><li>Weeping Eczema</li><li>78. Vitiligo</li></ul>	Aloe vera Hydrocotyle asiatica Leaves Mint Leaves Coriander Leaves Dill Weed Leaves Abutilon indicum Leaves	Foxtail - 3 days Browntop - 3 days Little - 1 day Barnyard - 1 day Kodo - 1 day	
79. Ichthyosis 80. Bald Head	Take each variety per week - on empty stomach - and repeat the cycle.	THE PARTY OF THE P	
81. Alopecia Areata/ Alopecia Totallis	OILS: Sesame Oil/ Coconut Oil/ Safflower Oil Consume 2 - 3 teaspoons of these oils - one variety per week - on empty stomach. Repeat the cycle. Bull driven ghani oils stored in glass bottles should be used. Either the kashaya or the oil can be consumed as the first thing in the morning by maintaining a gap of 30 minutes between the two.		
	Sesame oil should be applied at the affected area in the night for mitigation of skin problems.		

DISEASE	KASHAYA	SIRIDHANYA
<ul><li>82. I.B.S</li><li>83. Colits</li><li>84. Crohn's Disease</li></ul>	Pongamia pinnata Leaves Cassia auriculata Leaves Castor Oil Leaves Fenugreek Leaves Organic Banana/ Organic Banana Stem Take each variety per week - on empty stomach - and repeat the cycle.	Foxtail - 3 days Browntop - 3 days Little - I day Kodo - I day Barnyard - I day Food to be taken as Ambali/ Gruel for nine weeks.
85. E.S.R 86. Urticaria	Night Jasmine Leaves Papaya Leaves Curry Leaves Organic Banana Stem Abutilon indicum Leaves Fenugreek Leaves Shallots Take each variety per week - on empty stomach - and repeat the cycle.	Little - 3 days Kodo - 3 days Barnyard - I day Foxtail - I day Browntop - I day
JUICES: To increase blood levels constitutes for 21days. If required consume the gap of one week.  MORNING - On Empty Store  Carrot 25 grams Beetroot 25 grams Indian Gooseberry/Guava 05 grams Make a juice of all 3 together and mix in 2 consume.  EVENING - One Hour Before  Crush 20 curry leaves in mixier grinder or with hand. Add them to a glass of butter 20minutes and consume.  Either the kashaya or the juice can be conthing in the morning by maintaining a glastween the two.		npty Stomach: ams ams ams ams ams ams ams ams amix in 250ml of water and  Before Dinner: ander or make small pieces of buttermilk, wait for 15- and be consumed as the first

DISEASE	KASHAYA	SIRIDHANYA	
87. Anemia	Night Jasmine Leaves Papaya Leaves Curry Leaves Fenugreek Leaves Take each variety per week - on empty stomach - and repeat the cycle.  Little - 3 days Kodo - 3 days Barnyard - I day Foxtail - I day Browntop - I day	Kodo - 3 days Barnyard - 1 day Foxtail - 1 day	
	JUICES: To increase blood levels consume the following juices for 21days. If required consume the juice again after a gap of one week.  MORNING - On Empty Stomach:		
	Carrot 25 gra	ıms	
62	Beetroot 25 grams Indian Gooseberry/Guava 05 grams		
	Make a juice of all 3 together and consume.		
	EVENING - One Hour	Before Dinner:	
*	Crush 20 curry leaves in mixier grinder or make small pieces with hand. Add them to a glass of buttermilk, wait for 15-20 minutes and consume.		
SER	Either the kashaya or the juice can be consumed as the first thing in the morning by maintaining a gap of 30 minutes between the two.		
	Consuming sapota fruit is good for anemia. Sapota leaves can be taken even in the form of kashaya.		

#### **MIGRAINE**

Heat an iron pan and dry roast sesame seeds until they start to splutter. Allow them to cool. Chew them well until oil is felt in the mouth and then swallow with a glass of water. This needs to be followed consecutively for 21 days (1 cycle). If migraine persists, repeat the cycle giving a gap of 15 days after every cycle.

SIRIDHANYA: Each millet for 2days.

KASHAYAS: Organic Turmeric Powder, Cinnamon, Common Rue. Take each variety per week - on empty stomach - and repeat the cycle.

DISEASE	KASHAYA	SIRIDHANYA		
88. Differently Abled Children  89. A.D.H.D (Cerebral Palsy, Autism, Polio, Physically Disabled, etc.)	Bael Leaves Bermuda Grass Pongamia pinnata Leaves Organic Banana Stem Guava Leaves Take each variety per week - on empty stomach - and repeat the cycle.	Foxtail - 2 days Browntop - 2 days Little - 2 days Kodo - 2 days Barnyard - 2 days Siridhanya Ambali ensures quick recovery.		
A	OILS: Coconut Oil/ Sesame Oil/ Niger Seed Oil/ Safflowe Oil  Consume 2 - 3 teaspoons of these oils - one variety per wee - on empty stomach. Repeat the cycle.  Bull driven ghani oils stored in glass bottles should be used.  Either the kashaya or the oil can be consumed as the first thing in the morning by maintaining a gap of 30 minute between the two.			
<ul> <li>One should compulsorily include any leafy green in daily food intake like spinach, fenugreek, punarnava etc.</li> <li>Milk extracted from coconut, pearl millet, finger millet, sesame, safflower, groundnut can be taken each variety per week.         <ul> <li>(OR)</li> <li>Laddus made from coconut, sesame, groundnut, finger millet etc made using palm jaggery can be taken each variety per week.</li> </ul> </li> <li>Walk as long as possible at a stretch either during sunrise or sunset.</li> </ul>				
90. During Pregnancy	Chrysanthemum Leaves Lemon Grass Mint Leaves Kenaf/ Roselle Leaves Betel Leaves (remove the stalk along the leaf) Abutilon indicum Leaves Take each variety per week - on empty stomach - and repeat the cycle.	Foxtail - 2 days Little - 2 days Kodo - 2 days Barnyard - 2 days Browntop - 2 days		

DISEASE	KASHAYA	SIRIDHANYA	
91. After Pregnancy	Lemon Grass Mint Leaves Kenaf/ Roselle Leaves Take each variety per week - on empty stomach - and repeat the cycle.  Little - 3 days Kodo - I day Barnyard - I day Foxtail - I day Pearl Millet - Daily		
	Consume 4 to 5 castor seeds twice or thrice a week after removing the outer shell of the seed.  Foxtail millet has a tendency to reduce the production of milk in few lactating mothers.		
	Consume kenaf dal, kenaf pickle and other pickles too regularly.		
92. S.L.E	Phoenix sylvestris Leaves Bael Leaves Bermuda Grass Abutilon indicum Leaves Pongamia pinnata Leaves  Take each variety per week - on empty stomach - and repeat the cycle.	Foxtail - 3 days Browntop - 3 days Little - I day Kodo - I day Barnyard - I day Take food as Ambali for nine weeks.	
S. H.	OILS: Coconut Oil/ Safflower Oil/ Niger Seed Oil Consume 2 - 3 teaspoons of these oils - one variety per week - on empty stomach. Repeat the cycle. Bull driven ghani oils stored in glass bottles should be used. Either the kashaya or the oil can be consumed as the first thing in the morning by maintaining a gap of 30 minutes between the two.		
FFW KASHAYAS _ THEIR RENEFITS			

#### **FEW KASHAYAS – THEIR BENEFITS**

Diarrhoea – Fenugreek Seeds, Pongamia pinnata Leaves, Cassia auriculata Leaves

Indigestion - Fenugreek Leaves, Cumin Seeds, Betel Leaves (remove the stalk along the leaf)

Vomitings - Carom Seeds, Holy Basil (Tulsi) Leaves

Bad Breath – Mustard Seeds, Pongamia pinnata Leaves, Betel Leaves (remove the stalk along the leaf)

DISEASE	KASHAYA	SIRIDHANYA	
<ul><li>93. Fatty Liver</li><li>94. Spleen Problems</li><li>95. Pancreatitis</li></ul>	Common Rue Leaves Mint Leaves Bael Leaves Betel Leaves (remove the stalk along the leaf) Abutilon indicum Leaves Take each variety per week - on empty stomach - and repeat the cycle.	Barnyard - 3 days Little - 3 days Kodo - 3 days Foxtail - I day Browntop - I day	
\hat{\sigma}	OILS: Coconut Oil/ Safflower Oil/ Niger Seed Oil Consume 2 - 3 teaspoons of these oils - one variety per week - on empty stomach. Repeat the cycle. Bull driven ghani oils stored in glass bottles should be used. Either the kashaya or the oil can be consumed as the first thing in the morning by maintaining a gap of 30 minutes between the two.		
96. Chikungunya	Bermuda Grass Chamomile Tea Common Rue Leaves Guava Leaves Night Jasmine Leaves Abutilon indicum Leaves Chrysanthemum Leaves (homegrown) Take each variety per week - on empty stomach - and repeat the cycle.	Foxtail - 3 days Browntop - 3 days Little - I day Barnyard - I day Kodo - I day	
97. Viral Fevers Malaria Typhoid	Common Rue/ Giloy Leaves Night Jasmine Leaves Mugwort Leaves Take each variety per day (thrice a day) on empty stomach.	Ambali/ Gruel of Kodo and Little millets should be taken on alternate days for a period of ten days.	
98. HINI 99. H5NI	Peepal Leaves Night Jasmine Leaves Holy Basil Leaves Take each variety per week - on empty stomach - and repeat the cycle.	Ambali/ Gruel of Kodo and Little millets should be taken on alternate days for a period of ten days.	

# RARE DISEASES VERY FEW PATIENTS ARE BEING TREATED BY DR. KHADAR VALI

DISEASE	OILS	KASHAYA	SIRIDHANYA
I00. Motor Neuron Disease (MND)	Coconut Oil Sesame Oil Niger Seed Oil Consume 2 - 3 teaspoons of these oils - one variety per week - on empty stomach.	Organic Turmeric Bael Leaves Betel Leaves (remove the stalk along the leaf) Common Rue Leaves Bermuda Grass Night Jasmine Leaves	Foxtail - 3 days Browntop - 3 days Little - I day Barnyard - I day Kodo - I day
	Bull driven ghani oils stored in glass bottles should be used.	Take each variety per week - on empty stomach - and repeat the cycle.	Food to be taken as Ambali for 9 weeks.
	Either the kashaya consumed as the first the maintaining a gap of 30 two.	hing in the morning by	*
101. Muscular Dystrophy	Niger Seed Oil Coconut Oil Sesame Oil Consume 2 - 3 teaspoons of these oils - one variety per week - on empty stomach.	Organic Turmeric Common Rue Leaves Bermuda Grass Guava Leaves Night Jasmine Leaves Abutilon indicum Leaves	Foxtail - 2 days Browntop - 2 days Little - I day Barnyard - I day Kodo - I day
	Bull driven ghani oils stored in glass bottles should be used.		Food to be taken as Ambali for 9 weeks.
	Either the kashaya consumed as the first the maintaining a gap of 30 two.	hing in the morning by	

DISEASE	OILS	KASHAYA	SIRIDHANYA
102. Scleroderma	Coconut Oil Sesame Oil Groundnut Oil  Consume 2 - 3 teaspoons of these oils - one variety per week - on empty stomach.	Phoenix sylvestris Leaves Hydrocotyle asiatica Leaves Bermuda Grass Night Jasmine Leaves Guava Leaves	Browntop - 2 days
	Bull driven ghani oils stored in glass bottles should be used.	Take each variety per week on empty stomach and repeat the cycle.	Food to be taken as Ambali for 9 weeks.
A	consumed as the first	or the oil can be thing in the morning by 0 minutes between the	2
103. Multiple Sclerosis	Coconut Oil Sesame Oil Safflower Oil  Consume 2 - 3 teaspoons of these oils - one variety per week - on empty stomach.	Phoenix sylvestris Leaves Bael Leaves Night Jasmine Leaves Bermuda Grass Kenaf/ Roselle Leaves	Foxtail - 2 days Browntop - 2 days Little - 2 days Barnyard - 2 days Kodo - 2 days
	Bull driven ghani oils stored in glass bottles should be used.	Take each variety per week on empty stomach and repeat the cycle.	Food to be taken as Ambali for 9 weeks.
	consumed as the first	or the oil can be thing in the morning by 0 minutes between the	

DISEASE	OILS	KASHAYA	SIRIDHANYA
104. Ankylosing Spondylitis	Safflower Oil Niger seeds Oil Groundnut Oil  Consume 2 - 3 teaspoons of these oils - one variety per week - on empty stomach.	Banyan Leaves Lemon Grass Mango Leaves Holy Basil (Tulsi) Leaves	Browntop - 2 days Kodo - 2 days Barnyard - 2 days Little - 2 days Foxtail - 2 days
	Bull driven ghani oils stored in glass bottles should be used.	Take each variety per week on empty stomach and repeat the cycle.	Food to be taken as Ambali for 9 weeks.
A	consumed as the first	or the oil can be thing in the morning by 0 minutes between the	28
105. Myasthenia Gravis	Sesame Oil Coconut Oil Niger Seed Oil  Consume 2 - 3 teaspoons of these oils - one variety per week - on empty stomach.	Phoenix sylvestris Leaves Bermuda Grass Drumstick Leaves Curry Leaves Tamarind Leaves	Foxtail - 2 days Browntop - 2 days Little - 2 days Barnyard - 2 days Kodo - 2 days
	Bull driven ghani oils stored in glass bottles should be used.	Take each variety per week on empty stomach and repeat the cycle.	Food to be taken as Ambali for 9 weeks.
	consumed as the first	or the oil can be thing in the morning by 0 minutes between the	

#### **CANCER**

#### NOTE:

- The only food that can wipe out all disease causing agents and restore health in human beings is Siridhanya Ambali (Fermented Porridge). Consume food as Ambali for atleast six weeks. Later make it a practice to have Ambali at least once a day.
- Consume one sesame laddu made using palm jaggery per week. Palm jaggery can be consumed only by those diabetics who are consuming Siridhanya as staple food and are not on any medication but have their HbA1c below 8. Even if sesame seeds cannot be taken as laddu they must be included in the diet in some form or the other either as chutney powder or by adding them to curries.
- Walk as long as possible at a stretch either during sunrise or sunset.
- Follow the daily routine suggested by Dr. Khadar sir.
- Continue to take your regular medicines even as you follow this lifestyle.
  Never give up the medicines prescribed for your ailments by your
  respective doctors all of a sudden. As your medical condition improves
  gradually reduce the dosage of medicine as per your doctor's advice.
  Understand that this lifestyle helps us regain health through changes in our
  food habits.
- In case of metastasised cancer, the patient needs to follow the cancer protocol of that organ where the cancer is found to be acute.

Preparation of Ambali - Its Importance (English)

https://youtu.be/J2RwgYeLE7A

अम्बली बनाने की विधि - इसका महत्व (हिंदी)

https://youtu.be/zzBIIPX81qk

Can Siridhanya Ambali Be Refrigerated? When To Add Salt To Ambali? - Explanation Given By Dr. Khadar Vali.

https://youtu.be/gwkSQihONvY

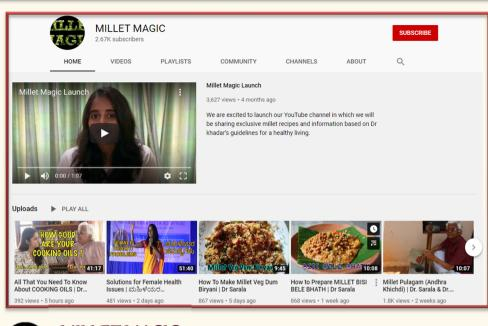
CANCER	KASHAYAS		CIDIDITANIVA
CANCER	MORNING - EVENING	AFTERNOON	SIRIDHANYA
I. Lungs	Night Jasmine Leaves Peepal Leaves Guava Leaves	Ginger Organic Turmeric Powder Mugwort Leaves	Foxtail - 2 days Little - 2 days Kodo - I day Barnyard - I day Browntop - I day
	Take each variety pe stomach - and repeat the		
2. Bone	Night Jasmine Leaves Peepal Leaves Guava Leaves	Fenugreek Leaves Mint Leaves Curry Leaves	Browntop - 2 days Little - 2 days Kodo - 2 days Foxtail - I day
	Take each variety pe stomach - and repeat the	Barnyard - I day	
3. Brain	Night Jasmine Leaves Peepal Leaves Guava Leaves	Common Rue Cinnamon Organic Turmeric Powder	Browntop - 2 days Little - 2 days Kodo - 2 days Foxtail - 2 days Barnyard - 2 days
3	Take each variety pe stomach - and repeat the		
4. Blood	Night Jasmine Leaves Peepal Leaves Guava Leaves	Curry Leaves Betel Leaves (remove the stalk along the leaf) Papaya Leaves	Kodo - 3 days Browntop - I day Little - I day Foxtail - I day Barnyard - I day
	Take each variety pe stomach - and repeat the		
5. Kidneys Prostrate	Night Jasmine Leaves Peepal Leaves Guava Leaves	Punarnava Laeves Coriander Leaves Organic Banana Stem	Browntop - 2 days Little - 2 days Barnyard - 2 days Kodo - I day
	Take each variety per stomach - and repeat th	• •	Foxtail - I day

CANCER	KASHAYAS		CIDIDITANINA
	MORNING - EVENING	AFTERNOON	SIRIDHANYA
6. Breast Lymph Nodes	Night Jasmine Leaves Peepal Leaves Guava Leaves	Pongamia pinnata Leaves Neem Leaves Kenaf/Roselle Leaves	Browntop - 2 days Kodo - 2 days Little - 2 days Foxtail - 2 days Barnyard - 2 days
	Take each variety per week - on empty stomach - and repeat the cycle.		
7. Mouth	Night Jasmine Leaves Peepal Leaves Guava Leaves	Mint Leaves Ginger Phoenix sylvestris Leaves	Foxtail - 2 days Little - 2 days Browntop - 2 days Kodo - 2 days
	Take each variety per week - on empty stomach - and repeat the cycle.		Barnyard - 2 days
8a. Thyroid 8b. Pancreas 8c. Remaining Endocrine Glands	Night Jasmine Leaves Peepal Leaves Guava Leaves	Camomile leaves Tender tamarind leaves or Drumstick flowers/ leaves	Kodo - 2 days Little - 2 days Browntop - I day Foxtail - I day Barnyard - I day
	Take each variety per week - on empty stomach - and repeat the cycle.		
9. Stomach	Night Jasmine Leaves Peepal Leaves Guava Leaves	Organic Banana Stem Fenugreek Leaves Pongamia pinnata Leaves	Browntop - 2 days Foxtail - 2 days Kodo - I day Little - I day Barnyard - I day
	Take each variety per week - on empty stomach - and repeat the cycle.		
10. Skin	Night Jasmine Leaves Peepal Leaves Guava Leaves	Onion Stem Aloe vera Hydrocotyle asiatica Leaves	Kodo - 2 days Browntop - 2 days Little - I day Foxtail - I day
	Take each variety per week - on empty stomach - and repeat the cycle.		Barnyard - I day

CANCER	KASHAYAS		
	MORNING - EVENING	AFTERNOON	SIRIDHANYA
11. Intestine Rectal	Night Jasmine Leaves Peepal Leaves Guava Leaves	Pongamia pinnata Leaves Fenugreek Leaves Cassia auriculate Leaves	Browntop - 2 days Kodo - 2 days Barnyard - 2 days Foxtail - 1 day Little - 1 day
	Take each variety per week - on empty stomach - and repeat the cycle.		
12. Oesophagus	Night Jasmine Leaves Peepal Leaves Guava Leaves	Mint Leaves Ginger Phoenix sylvestris Leaves	Kodo - 2 days Little - 2 days Browntop - 2 days Foxtail - 1 day
/4	Take each variety per week - on empty stomach - and repeat the cycle.		Barnyard - I day
13. Liver	Night Jasmine Leaves Peepal Leaves Guava Leaves	Common Rue Leaves Fenugreek Leaves Phyllanthus niruri Leaves	Kodo - 2 days Browntop - 2 days Foxtail - 1 day
5	Take each variety per week - on empty stomach - and repeat the cycle.		Little - I day
14. Uterus Cervical	Night Jasmine Leaves Peepal Leaves Guava Leaves	Papaya Leaves Betel Leaves (remove the stalk along the leaf) Abutilon indicum Leaves	Little - 3 days Kodo - 1 day Barnyard - 1 day Browntop - 1 day Foxtail - 1 day
	Take each variety per week - on empty stomach - and repeat the cycle.		

This is an invitation to all those interested in learning healthy and tasty Siridhanya recipes. This is a platform where you can find all the Youtube links to access the recipes introduced by Dr. Sarala garu through "Millet Magic" as well as the recipes from "Biophilians Kitchen". All the recipes shared here are made by strictly adhering to the methods and processes advised and approved by Dr. Khadar Vali.

https://www.facebook.com/groups/biophilianskitchen/





# MILLET MAGIC

https://www.youtube.com/channel/UCBrHICLFeM9Sv7JJHZXV3yg

\*\*\* CLICK ON THE LINKS TO GO TO YOUTUBE \*\*\*

# **BIOPHILIANS KITCHEN**

http://www.youtube.com/c/BIOPHILIANSKITCHEN



